KSJ Series **Spherical Actuator Tact Switches**

Features/Benefits

- Spherical actuator allows actuation force off center ± 30° with regard to vertical
- RoHS compliant and compatible
- Designed for mechanisms
- Compliant side actuation

Typical Applications

- **Automotive**
- Cranes, off road, railway
- Factory automation
- Security systems





Gold

П

Specification

FUNCTION: Momentary action

CONTACT ARRANGEMENT: 1 make contact = SPST, N.O. DISTANCE BETWEEN BUTTON CENTERS (min.): 7.62 (0.300)

TERMINALS: PC pins SEALING: IP60

Environmental

OPERATING TEMPERATURE: STORAGE TEMPERATURE:

-40°C to 85°C -40°C to 125°C

Silver

-40°C to 85°C -55°C to 125°C

Packaging

Delivered in boxes of 250 pieces.

Mechanical

		Operating life	Operating life	
Type	Actuation force	(operations)	(operations)	Travel to
	N (grams)	axial	radial	make (mm)
KSJ0M21160SH	2 ± 0,5	100,000	30,000	0.6 ± 0.3
KSJ0M41180SH	3.0 ± 0.8	100,000	30,000	$0,55 \pm 0,25$
KSJ0M21180SH	2 ± 0,5	100,000	30,000	$0,35 \pm 0,2$
KSJ0M91180SH	$3,9 \pm 0,8$	100,000	30,000	0,7 ± 0,25

Electrical	Silver	Gold	
MAXIMUM POWER:	1 VA	0.2 VA	
MAXIMUM VOLTAGE:	32 VDC	32 VDC	
MINIMUM VOLTAGE:	20 mV	20 mV	
MAXIMUM CURRENT:	50 mA	10 mA	
MINIMUM CURRENT:	1 mA	1 mA	

DIELECTRIC STRENGTH (50 Hz, 1 min.): \geq 250 Vrms

CONTACT RESISTANCE: \leq 100m Ω

INSULATION RESISTANCE (100V): ≥ 109 ohms

BOUNCE TIME: ≤ 1 ms

Process

Wave soldering, compatible with lead free soldering profile.

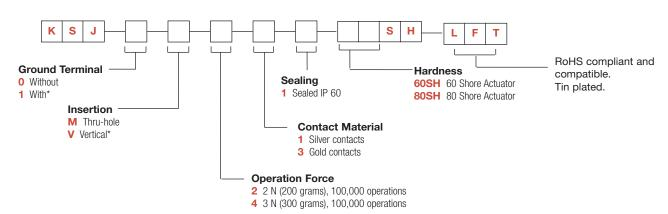
NOTE: Specifications listed above are for switches with standard options. For information on specific and custom switches, consult Customer Service Center.

This data sheet does not provide enough information for applications which require a certain level of quality or safety such as automotive, medical systems, safety equipment. Please contact your sales representative to get contractual specification package

How To Order

Our easy build-a-switch concept allows you to mix and match options to create the switch you need. To order, select desired option from each category and place it in the appropriate box.

However, please note that all the combinations of these options are not feasible. For any part number different from those listed in the table above, please consult your local represenative.

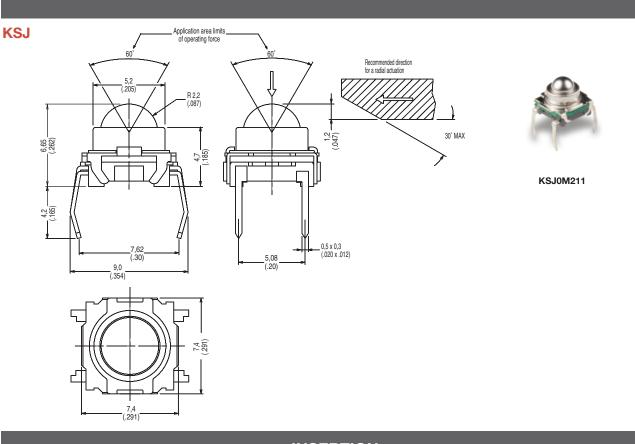


*Note: "1" ground terminal option not available with "V" version. The bracket for the "V" version plays this role.



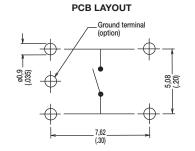
Dimensions are shown: mm (inches) Specifications and dimensions subject to change

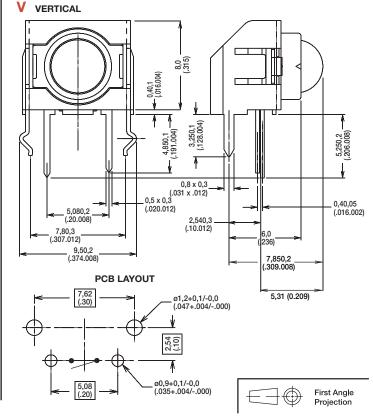
^{*} Please contact your C&K representaive for any question regarding the product intergration.



INSERTION

7,62 (.30) 5,08 (0,20 x,012)







M THRU-HOLE

Dimensions are shown: mm (inches) Specifications and dimensions subject to change